Californians and Their Government

June 14, 2024

Mark Baldassare, Dean Bonner, Lauren Mora, Deja Thomas



Supported with funding from the Arjay R. and Frances F. Miller Foundation



Californians and Their Government

- The PPIC Statewide Survey is in its 26th year
- Survey series on state, national, and international issues
- Public perceptions, attitudes, and policy preferences
- Conducted online, May 23

 –June 2, 2024, using Ipsos KnowledgePanel
 - 1,677 adults, ± 3.1% margin of error
 - 1,098 likely voters, ± 3.7% margin of error

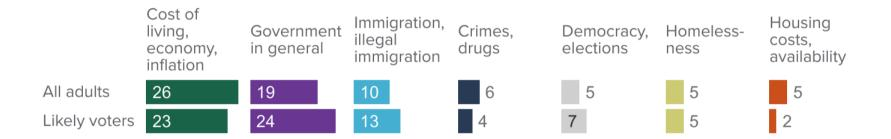


Californians name cost of living, economy, inflation as the top issue facing the state . . .





... and as the top problem facing the nation



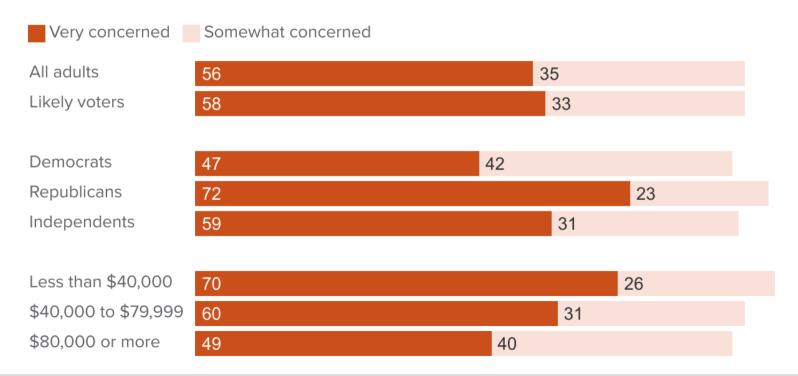


Most are pessimistic about the direction and economic future of both the state and nation

All adults Likely voters Think state heading in wrong 62 59 direction Expect state to have bad economic 68 64 times Think nation heading in wrong 75 74 direction Expect nation to have bad economic 68 62 times

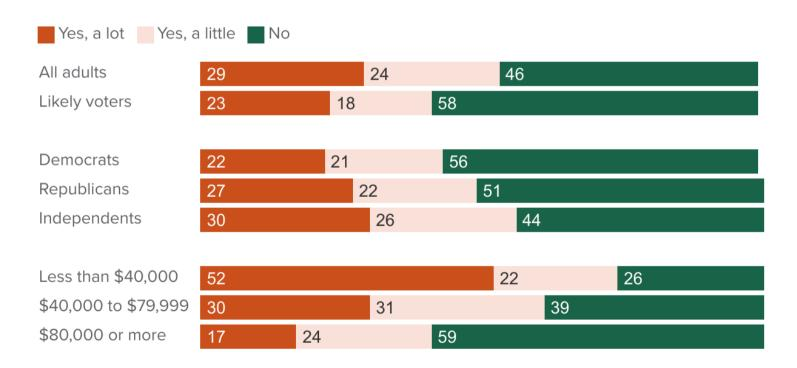


Most Californians are very concerned about the price of food and consumer goods in the US today





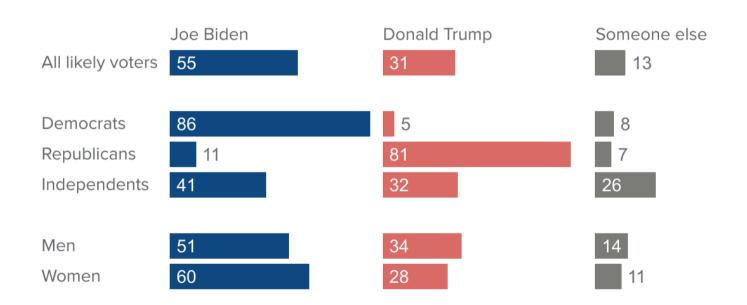
A majority of Californians say housing costs are placing a financial strain on them





Joe Biden leads Trump by a wide margin in 2024 rematch

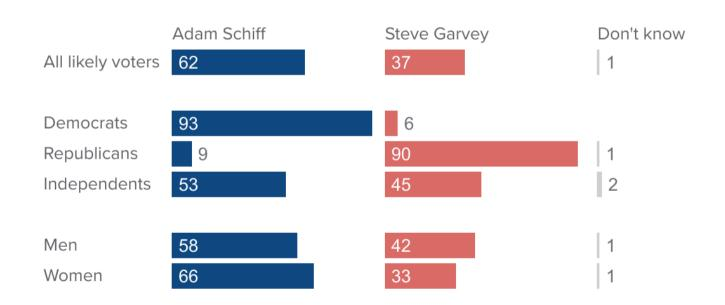
Among likely voters





Adam Schiff leads Steve Garvey by a wide margin

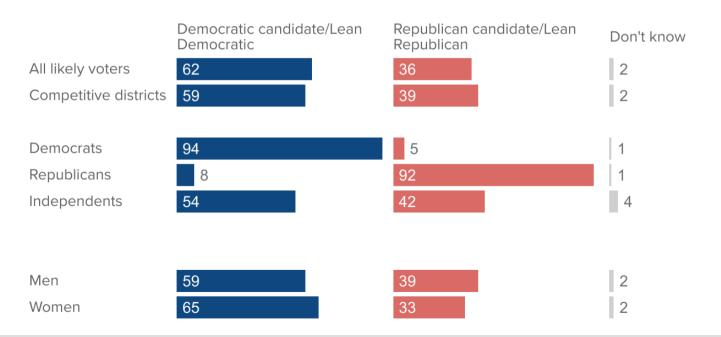
Among likely voters





Likely voters prefer the Democratic candidate to the Republican in House races

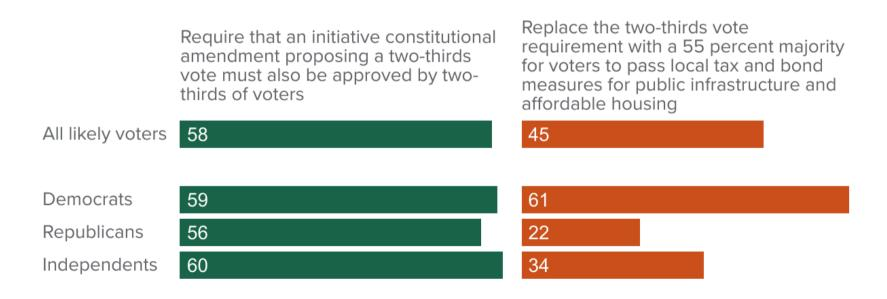
Among likely voters





Support varies for state and local fiscal ballot measures

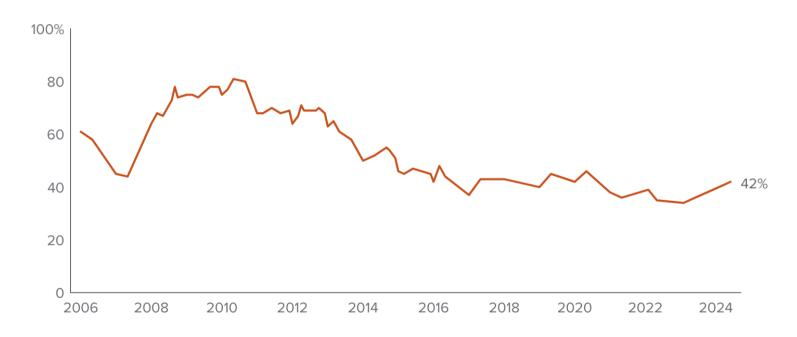
% likely voters who would vote yes





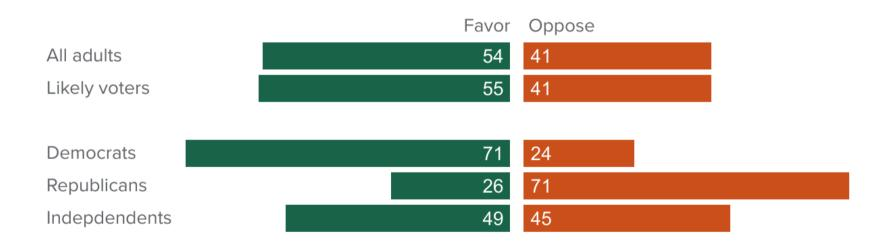
Four in ten Californians view the state budget situation as a big problem

% big problem





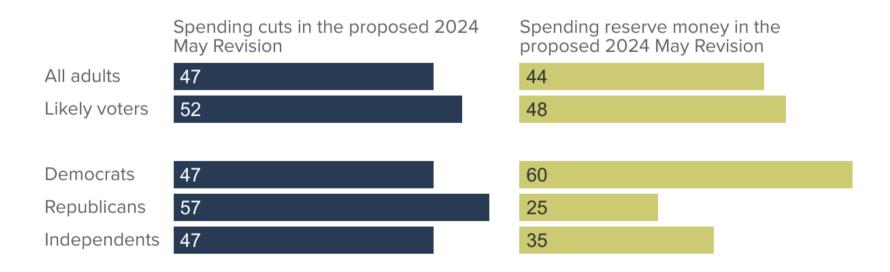
A majority of Californians favor the governor's May Revision





Partisans are divided on some aspects of the governor's plan to address the budget shortfall

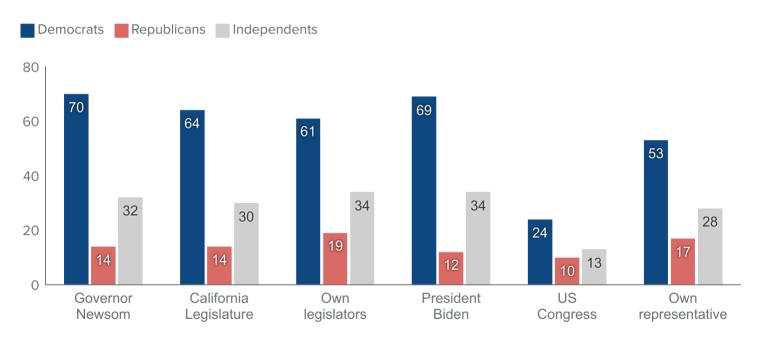
% good idea





Partisans vary on approval of state and federal leaders

% approve





Other topics

- Satisfaction with personal financial situation
- Views on the amount paid in taxes
- Highest priority for state spending
- Preference for size of government
- Increasing taxes on wealthiest Californians and larges corporations



Notes on the use of these slides

These slides were created to accompany a presentation. They do not include full documentation of sources, data samples, methods, and interpretations. To avoid misinterpretations, please contact:

Dean Bonner (bonner@ppic.org; 415-291-4497)

Thank you for your interest in this work.

